

### SUPER FLUX LED LAMP

PRELIMINARY SPEC

Part Number: WP7679C1SURC/G



### **Technical Data**

### Features:

- \* High Luminance output.
- \* Design for High Current Operation.
- \* Uniform Color.
- \* Low Power Consumption.
- \* Low Thermal Resistance.
- \* Low Profile.
- \* Packaged in tubes for use with automatic insertion equipment.
- \* Soldering methods: Wave soldering.
- \* RoHS Compliant.

### Benefits:

- \*Outstanding Material Efficiency.
- \*Electricity savings.
- \*Maintenance savings.
- \*Reliable and Rugged.

### **Typical Applications:**

- \*Automotive Exterior Lighting.
- \*Electronic Signs and Signals.
- \*Specialty Lighting.

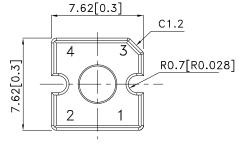


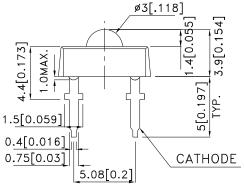


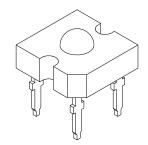
 SPEC NO: DSAF6128
 REV NO: V.4
 DATE: MAY/13/2008
 PAGE: 1 OF 5

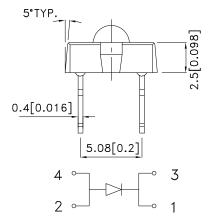
 APPROVED: WYNEC
 CHECKED: Allen Liu
 DRAWN: S.M.Wu
 ERP: 1101012190

## **Outline Drawings**









#### Notes

- 1. All dimensions are in millimeters (inches).
- 2. Tolerance is ±0.25(0.01") unless otherwise noted.
- 3. Lead spacing is measured where the leads emerge from the package.
- 4. Specifications are subject to change without notice.

### Absolute Maximum Ratings at TA=25°C

PARAMETER	SUR/G	UNITS
DC Forward Current	70	mA
Power dissipation	182	mW
Reverse Voltage	5	V
Operating Temperature	-40 To +85	°C
Storage Temperature	-55 To +85	°C
Lead Solder Temperature[1]	260°C For 5 Seconds	

1.1.5mm[0.06inch]below seating plane. NO Reflow soldering .

 SPEC NO: DSAF6128
 REV NO: V.4
 DATE: MAY/13/2008
 PAGE: 2 OF 5

 APPROVED: WYNEC
 CHECKED: Allen Liu
 DRAWN: S.M.Wu
 ERP: 1101012190

### **Selection Guide**

Part No.	LED COLOR	lv(cd)[1] @70mA Min. Typ.		Фv(lm)[1] @70mA Тур.	Viewing Angle[2] 201/2 Typ.
WP7679C1SURC/G	Hyper Red (InGaAIP)	1.8	3	1.2	70°

#### Notes

## Optical Characteristics at TA=25°C I<sub>F</sub>=70mA Rθj-a=200°C/W

DEVICE TYPE	PEAK WAVELENGTH λΡΕΑΚ (nm) TYP.	DOMINANT[1] WAVELENGTH λDOM (nm) TYP.	SPECTRAL LINE WAVELENGTH Δλ1/2(nm) TYP.
SUR/G	640	630	22

#### Note:

### Electrical Characteristics at TA=25°C

DEVICE TYPE	FORWARD VOLTAGE [1] VF (VOLTS) @ IF=70mA		REVERSE CURRENT IR (uA) @ VR=5V	CAPACITANCE C (pF) @ VF=0V F=1MHZ	THERMAL RESISTANCE Rθj -pin °C/W	
	MIN.	TYP.	MAX.	MAX.	TYP.	TYP.
SUR/G	2.1	2.3	2.6	10	45	125

Note:

 SPEC NO: DSAF6128
 REV NO: V.4
 DATE: MAY/13/2008
 PAGE: 3 OF 5

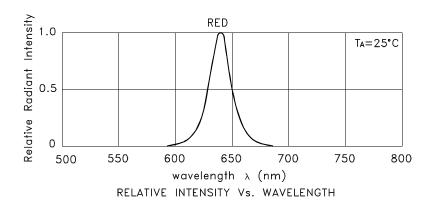
 APPROVED: WYNEC
 CHECKED: Allen Liu
 DRAWN: S.M.Wu
 ERP: 1101012190

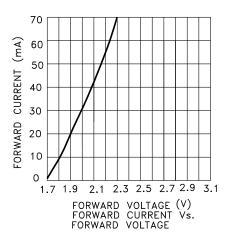
<sup>1.</sup>Luminous intensity is measured with an integrating sphere after the device has stabilized; Luminous Intensity / luminous flux: +/-15%. 2.61/2 is the angle from optical centerline where the luminous intensity is 1/2 the optical centerline value.

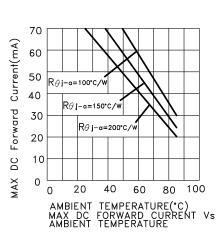
<sup>1.</sup>The dominant wavelength is derived from the CIE Chromaticity Diagram and represents the perceived color of the device; Wavelength: +/-1nm.

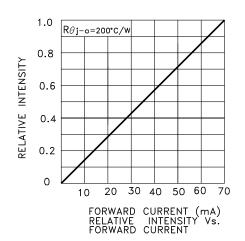
<sup>1.</sup> Forward Voltage: +/-0.1V.

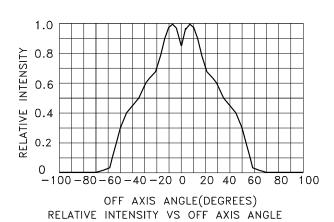
### **Figures**





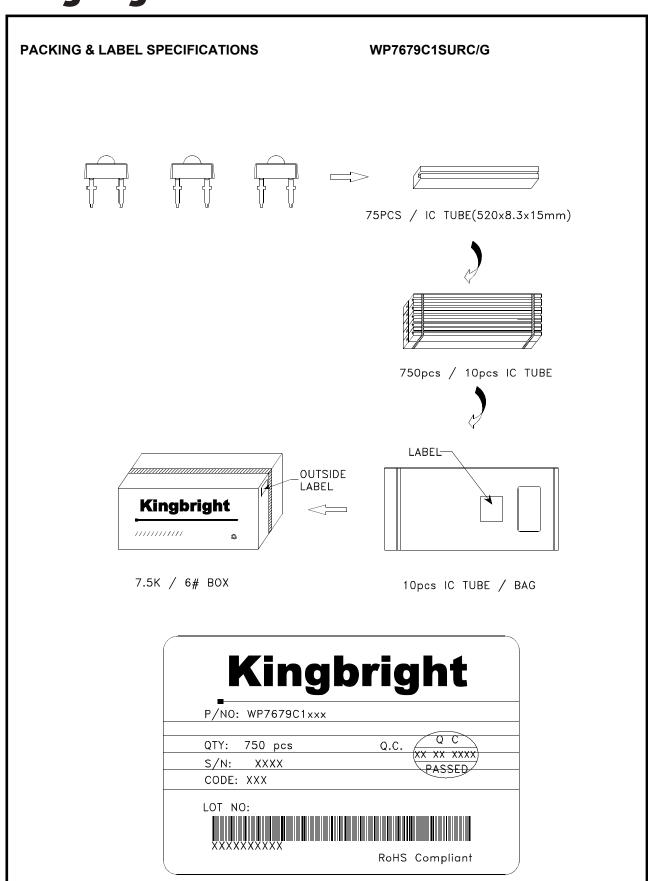






 SPEC NO: DSAF6128
 REV NO: V.4
 DATE: MAY/13/2008
 PAGE: 4 OF 5

 APPROVED: WYNEC
 CHECKED: Allen Liu
 DRAWN: S.M.Wu
 ERP: 1101012190



SPEC NO: DSAF6128 APPROVED: WYNEC REV NO: V.4 CHECKED: Allen Liu DATE: MAY/13/2008 DRAWN: S.M.Wu PAGE: 5 OF 5 ERP: 1101012190